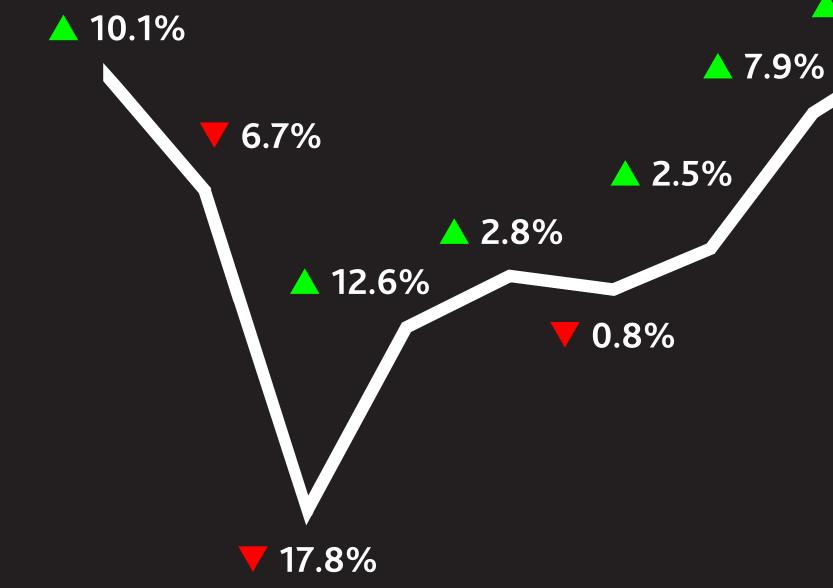

# The Graduate Market in 2022





2007 2008 2009 2010 2011 2012 2013 2014 2015 2016 2017 2018 2019 2020 2021 2022

#### The Graduate Market in 2022





# Graduate Vacancies in 2022 By Industry or Business Sector

#### **INDUSTRY OR BUSINESS SECTOR**

Accounting & professional service Public sector employers Technology companies **Engineering & industrial compani** Investment banks & asset manage Banking & finance institutions Retailers Armed Forces Media companies Law firms Consulting firms **Consumer goods companies** Chemicals & pharmaceuticals cor Oil & energy companies Charities & voluntary sector emp

## The Graduate Market in 2022

	TOTAL
ces firms	7,424
	4,748
	2,944
ies	2,410
gers	2,005
	1,654
	1,617
	1100
	920
	892
	310
	273
mpanies	144
	138
ployers	95



# Graduate Starting Salaries 2012-2022



## The Graduate Market in 2022

			£32,000
		£30	,000
		£30	0,000
		£30	,000
		£30	0,000
		£30	,000
		£30	,000
		£30	,000
		£29,	500
		£29,00	00
		£29,00	00
<b>£20,000</b> Median starting salaries	£3	0,000	



## Graduate Starting Salaries in 2022 By Industry or Business Sector

#### **INDUSTRY OR BUSINESS SECTOR**

**Investment Banking** 

Law

Consulting

Oil & Energy

**Banking & Finance** 

Retailing

Armed Forces

**Consumer Goods** 

Technology

**Accounting & Professional Service** 

Media

Chemical & Pharmaceuticals

**Engineering & Industrial** 

**Public Sector** 

Charity & Voluntary Sector

### The Graduate Market in 2022

	MEDIAN
	£50,000
	£50,000
	£47,500
	£40,000
	£38,000
	£36,300
	£33,000
	£32,000
	£32,000
es	£32,000
	£31,500
	£30,000
	£28,500
	£23,000
	£18,000



# 31% of last year's vacancies were filled by graduates who'd completed work experience with the employer.

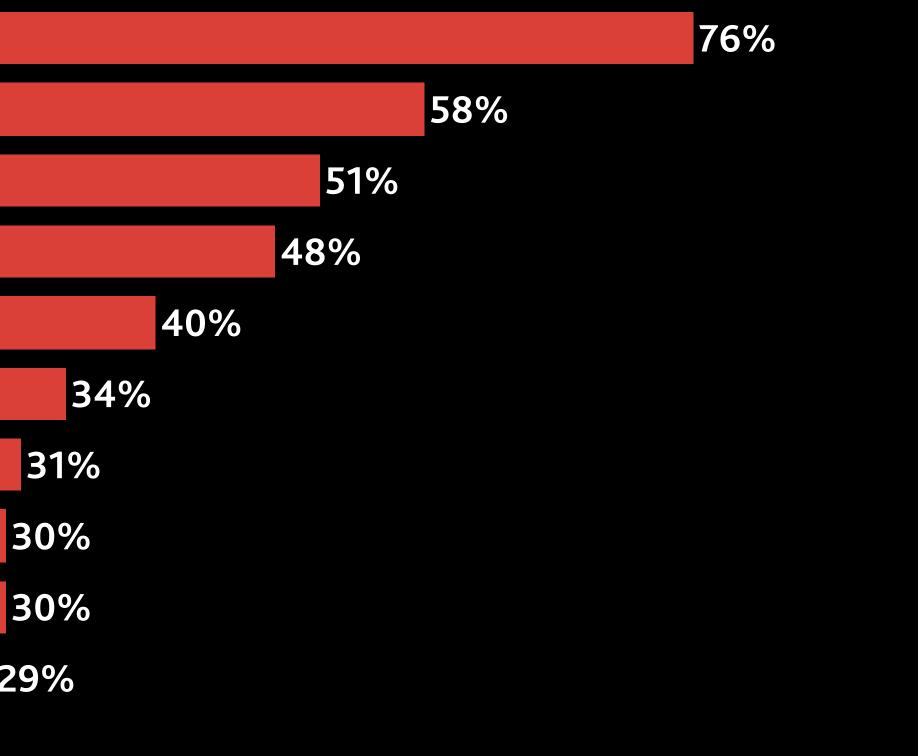
The Graduate Market in 2022

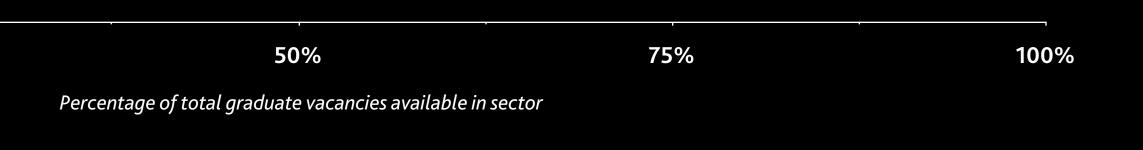


# Vacancies Filled by Graduates who had <u>already worked</u> for the Employer

	Investment banking
	Law
	Banking & finance
	Consumer goods
	Oil & energy
	Consulting
	IT & telecommunications
	Media
	<b>Engineering &amp; industrial</b>
2	Accounting & professional services
24%	Retail
9%	Public sector
% 25%	0

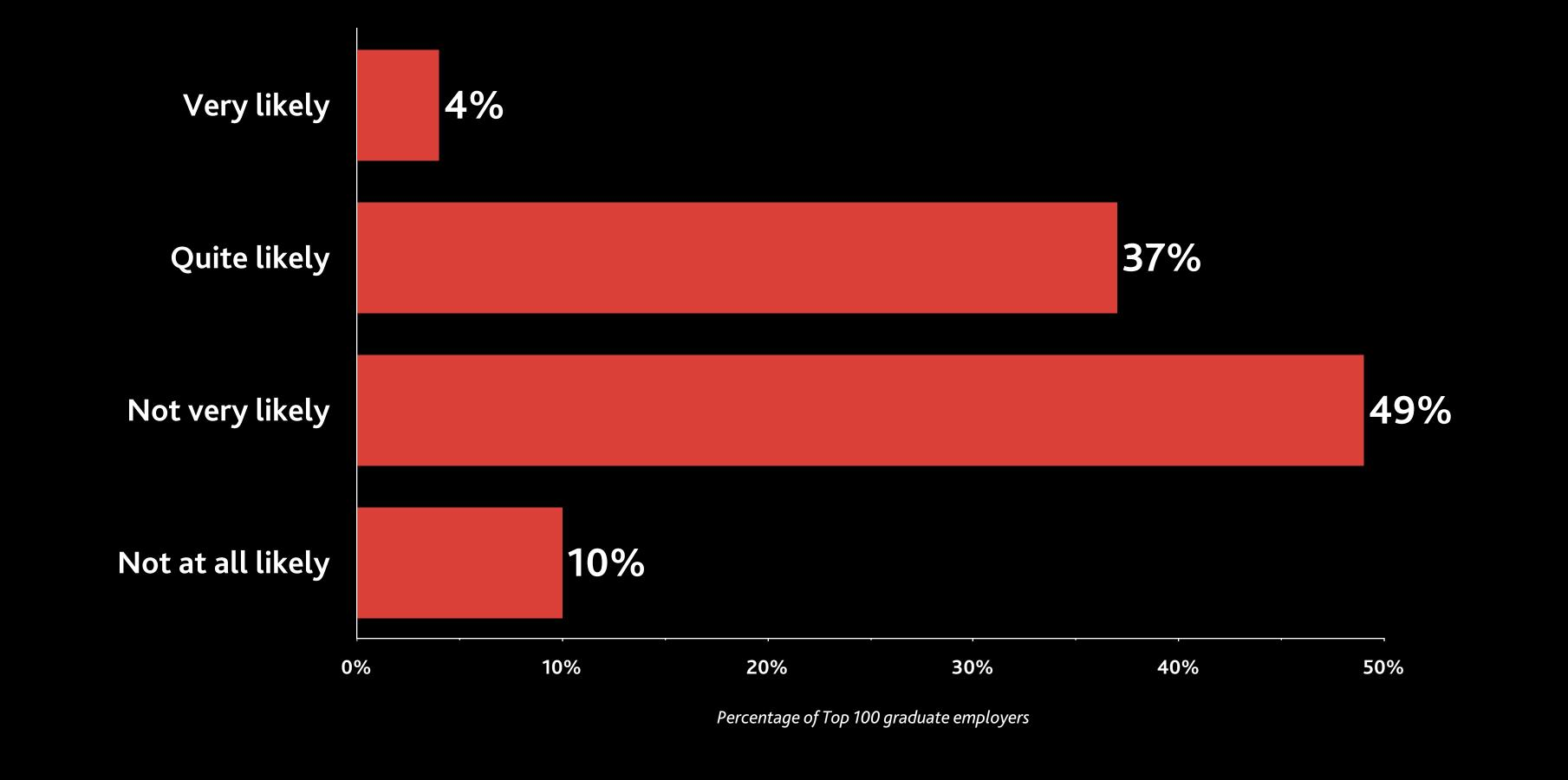
## The Graduate Market in 2022







# Likelihood of Graduates with no Work Experience Getting a Job Offer



## The Graduate Market in 2022



# **Applications per Graduate Vacancy in 2019** By Industry or Business Sector

**INDUSTRY OR BUSINESS SECTOR** 

Retail

Consulting

Banking & finance

Engineering & industrial

Investment banks

Law

Technology

Accounting & professional s

Public sector

**ALL SECTORS** 

#### The Graduate Market in 2022

	APPLICATIONS PER GRADUATE VACANCY
	128
	118
	66
	49
	41
	35
	31
services	27
	24
	38



# Most Targeted Universities in 2021-2022

#### UNIVERSITY

- Manchester 23 1
- Nottingham 2 28
- Bristol 3 14
- Birmingham 4 25
- 5 Leeds 15
- Warwick 6
- Cambridge 7 3
- Sheffield 8 22
- Edinburgh 13 9
- Oxford 10

### The Graduate Market in 2022

#### UNIVERSITY

11	9	Bath
12	7	London University College
13	6	Durham
14	21	Exeter
15	4	London Imperial College
16	18	London King's College
17	16	Southampton
18	12	Glasgow
19	40	London Queen Mary
20	5	London School of Economics

